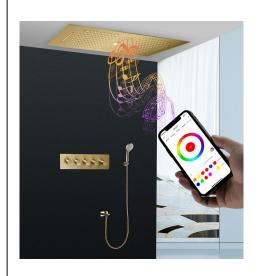
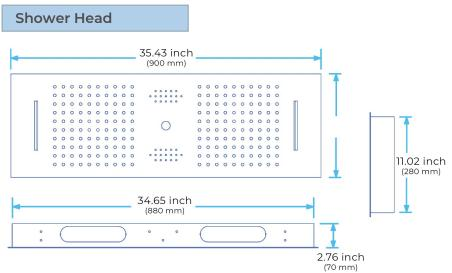


MUSICAL THERMOSTATIC LED PHONE CONTROLLED RAINFALL WATERFALL SHOWER SYSTEM WITH ROUND HAND SHOWER **SPECIFICATIONS**





Shower Panel /Hose Material: 304 Stainless Steel

Shower Head Size: 900*300 mm Shower Mixer Material: Brass Concealed Mixer Size: 465*130 mm

Showerheads Install: Embedded Ceiling Mounted

Concealed Mixer Install: Wall-Mounted

LED Shower Head Functions: Rainfall, Waterfall, Water Column

Water Pressure: 0.3 MPA Water Flow: 16L/min~28L/min

Hand Shower/Shower holder Material: Brass

Shower Accessories Material: Brass LED Light: Need to Connect Power

LED Light Color: 64 Color Shower Hose Length: 1.5M AC: 100-265V 50/60Hz





Water Pressure: 0.3-0.5MPA Shower Flow Rate: 16-28L/min

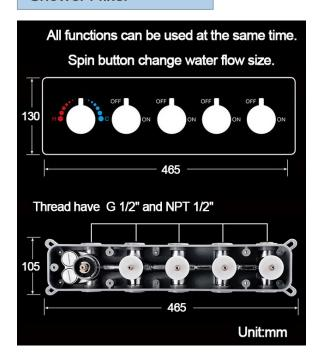


All dimensions and specifications are nominal and may vary. Use actual products for accuracy in critical situations.

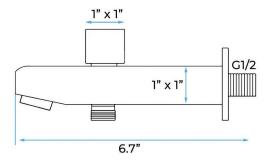


Fantana Showers 6

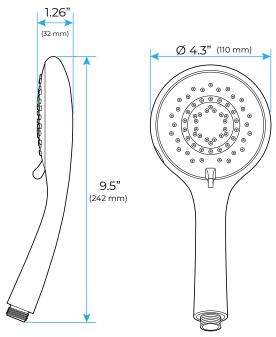
Shower Mixer







Hand Shower



Flow Rate: 2.0 GPM / 7.6 LPM



Shower Mixer Connections

